

Monday, June 17, 2019

Market Themes/Strategy/Trading Ideas - The week ahead

- The USD was given a boost on Friday following better than expected May retail sales and industrial production numbers. The UST curve flattened but negative EZ/US/EM equities contributed to the **FXSI (FX Sentiment Index)** firming for the 3rd consecutive session, albeit still in Risk-Neutral territory. Sino-US trade tensions may continue to prove intractable with US officials playing down odds of an actual trade deal at the G-20 Summit in 2 weeks.
- On the CFTC front, large non-commercial accounts pared their net implied long dollar bias in the latest week but leveraged accounts went the other way and increased their net long dollar bias. Meanwhile, asset manager accounts also increased their net implied short dollar bias during the same period.
- The highlight of this week is expected to be the FOMC on 18-19 Jun 19 and whether the Fed paves the way for a cut in July and equally important, its roadmap for the rest of the year (watch dot plots and forecasts etc). Apart from the FOMC, forward guidance from the other core central banks are also expected to be crucial. The BOJ's MPC on Thursday will be followed by the BOE MPC and Carney's speech later in the session. On other fronts, the RBA minutes are due on Tuesday and the RBA's Lowe is due on Thursday. Meanwhile, the ECB's Draghi and BOE's Carney are also scheduled to speak on Tuesday. The European Commission's Juncker and Draghi are also scheduled for Wednesday. In FX space therefore, the interplay between the respective central bank postures and the Fed will determine broader USD direction.

Treasury Research & Strategy

Emmanuel Ng

+65 6530 4037 ngcyemmanuel@ocbc.com

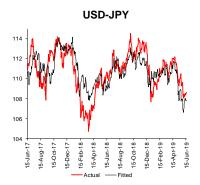
Terence Wu

+65 6530 4367 TerenceWu@ocbc.com



Stalling before resuming higher? EUR-USD short term implied valuations have consolidated lower in the past few sessions and the pair may orbit its 55-day MA (1.1219) ahead of Powell and Draghi this week. Downside support meanwhile is expected to emerge towards 1.1165.

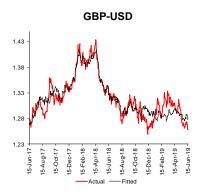




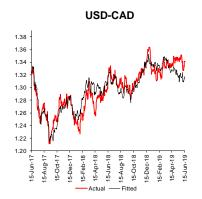
Basing for now. The base case may be for the BOJ to remain sufficiently dovish this week at policy meeting, leaving the impetus to the FOMC. Short term implied valuations are holding steady and the USD-JPY may remain bordered by 108.00-109.00 in the interim.



Southbound. All eyes will also be on the RBA this week but the damage control for the AUD will prove daunting given the global backdrop. Short term implied valuations have also collapsed and 0.6850 looks tenuous at this juncture.



Heavy. The better US data flow set against the domestic UK political backdrop may continue to usher the GBP-USD lower. Short term implied valuations are also easing and a breach of 1.2600 opens the way to 1.2560 and 1.2480 thereafter.



Consolidate. Despite crude holding steady, USD-CAD bounced higher on Friday following the US data feed and the pair may continue attempt to inch past its 55-day MA (1.3409) towards 1.3430 in the interim.



Asian Markets

- USD-Asia: Tailwinds again. China's weaker than expected industrial production release on Friday served another reminder for the soft macro outlook in Asia. Juxtapose this with the soft opening in Asian equities, we may expect USD-Asia to see some back-lift intraday. With the RMB complex still static within the range, expect the dollar to take the lead in terms of directionality. In FX space, we continue to favor the South Asian currencies over the North at this juncture. With the global macro prognosis still dim, we expect Asian bond yields to remain pressured on ongoing foreign inflows (see EPFR flows below) and the downdraft in yields remain immutable at this juncture.
- Meanwhile, Asian central banks may also set the tone this week with Bank Indonesia, CBC and the BSP scheduled for policy meetings on Thursday (pre-FOMC) with the BSP expected to ease policy further.
- On the EPFR front, implied net equity outflows from Asia (excl Japan, China) were pared in the latest
 week while net implied bond inflows surged. On the China front, implied net equity outflows from
 China also compressed significantly for the 2nd consecutive week while implied net bond inflows
 jumped from the previous week and printed at the highest level in 6 weeks.
- **USD-SGD**: **Choppy sessions early week.** Overnight dollar strength took the USD-SGD north of the 1.3700 handle. With near-term greenback prospects lacking clarity until the FOMC, we think the USD-SGD may see some choppy trading ahead. The air is likely scarce above the 200-week MA (1.3727), and we expect that level to cap for now. Meanwhile, downside may be limited to the 200-day MA (1.3653). The SGD NEER is softer this morning at +1.35% above its perceived parity (1.3890), with NEER-implied USD-SGD thresholds also firmer on the day. On the macro front, NODX slumped -15.9% yoy (consensus: -16.5%n yoy), with the electronics sector taking a big hit from trade issues (-31.4% yoy vs. consensus: -19.3%). At this juncture, continue to expect the weak macro outlook to exert downside pressure on the SGD NEER.

Technical Support and resistance levels

	S2	S1	Current	R1	R2
EUR-USD	1.1200	1.1218	1.1221	1.1300	1.1347
GBP-USD	1.2559	1.2587	1.2595	1.2600	1.2750
AUD-USD	0.6856	0.6861	0.6880	0.6900	0.6999
NZD-USD	0.6482	0.6500	0.6505	0.6600	0.6610
USD-CAD	1.3279	1.3400	1.3409	1.3415	1.3500
USD-JPY	107.82	108.00	108.59	109.00	110.20
USD-SGD	1.3655	1.3700	1.3705	1.3800	1.3837
EUR-SGD	1.5318	1.5324	1.5377	1.5400	1.5460
JPY-SGD	1.2499	1.2600	1.2621	1.2688	1.2700
GBP-SGD	1.7234	1.7244	1.7261	1.7300	1.7519
AUD-SGD	0.9400	0.9412	0.9429	0.9431	0.9500
Gold	1293.94	1300.00	1340.10	1355.40	1358.91
Silver	14.77	14.80	14.84	14.88	14.90
Crude	50.60	52.60	52.69	52.70	59.39

Source: OCBC Bank

Source: OCBC Bank



Trade Ideas

	Inception	B/S	Currency	Spot/Outright	Target Stop/Trailing Stop		Rationale					
	TACTICAL											
1	14-May-19	s	AUD-JPY	76.12	73.90	77.20	Escalating Sino-US trade tensions					
2	07-Jun-19	В	EUR-USD	1.1266	1.1465	1.1165	Pitting the ECB against the FOMC					
	STRUCTURAL											
			_									
	RECENTLY CLOSED TRADE IDEAS											
	Inception Close	B/S	Currency	Spot		Close	Rationale	P/L (%)*				
1	19-Mar-19 16-May-19		Long 2M USD-SGD 25-delta strangle Spot ref: 1.3508; Strikes: 1.3618, 1.3371; Exp: 16/05/19; Cost: 0.41%			Relatively depressed vol surface ahead of imminent global headline risks	0.06					



This publication is solely for information purposes only and may not be published, circulated, reproduced or distributed in whole or in part to any other person without our prior written consent. This publication should not be construed as an offer or solicitation for the subscription, purchase or sale of the securities/instruments mentioned herein. Any forecast on the economy, stock market, bond market and economic trends of the markets provided is not necessarily indicative of the future or likely performance of the securities/instruments. Whilst the information contained herein has been compiled from sources believed to be reliable and we have taken all reasonable care to ensure that the information contained in this publication is not untrue or misleading at the time of publication, we cannot guarantee and we make no representation as to its accuracy or completeness, and you should not act on it without first independently verifying its contents. The securities/instruments mentioned in this publication may not be suitable for investment by all investors. Any opinion or estimate contained in this report is subject to change without notice. We have not given any consideration to and we have not made any investigation of the investment objectives, financial situation or particular needs of the recipient or any class of persons, and accordingly, no warranty whatsoever is given and no liability whatsoever is accepted for any loss arising whether directly or indirectly as a result of the recipient or any class of persons acting on such information or opinion or estimate. This publication may cover a wide range of topics and is not intended to be a comprehensive study or to provide any recommendation or advice on personal investing or financial planning. Accordingly, they should not be relied on or treated as a substitute for specific advice concerning individual situations. Please seek advice from a financial adviser regarding the suitability of any investment product taking into account your specific investment objectives, financial situation or particular needs before you make a commitment to purchase the investment product. OCBC and/or its related and affiliated corporations may at any time make markets in the securities/instruments mentioned in this publication and together with their respective directors and officers, may have or take positions in the securities/instruments mentioned in this publication and may be engaged in purchasing or selling the same for themselves or their clients, and may also perform or seek to perform broking and other investment or securities-related services for the corporations whose securities are mentioned in this publication as well as other parties generally.

This report is intended for your sole use and information. By accepting this report, you agree that you shall not share, communicate, distribute, deliver a copy of or otherwise disclose in any way all or any part of this report or any information contained herein (such report, part thereof and information, "Relevant Materials") to any person or entity (including, without limitation, any overseas office, affiliate, parent entity, subsidiary entity or related entity) (any such person or entity, a "Relevant Entity") in breach of any law, rule, regulation, guidance or similar. In particular, you agree not to share, communicate, distribute, deliver or otherwise disclose any Relevant Materials to any Relevant Entity that is subject to the Markets in Financial Instruments Directive (2014/65/EU) ("MiFID") and the EU's Markets in Financial Instruments Regulation (600/2014) ("MiFIR") (together referred to as "MiFID II"), or any part thereof, as implemented in any jurisdiction. No member of the OCBC Group shall be liable or responsible for the compliance by you or any Relevant Entity with any law, rule, regulation, guidance or similar (including, without limitation, MiFID II, as implemented in any jurisdiction).

Co.Reg.no.:193200032W